

GUIDE ON

TRANSPORT IN MILAN

Made by: Dario Negretti





INDEX

01 MEANS OF TRANSPORTS

- Metro
- Tram
- Bus
- Urban trains
- Useful tips

02 HOW TO GET A SUBSCRIPTION

ATM card



This guide is written by students with no intention of replacing university materials. It constitutes a useful tool for learning about the University but is not an official source and does not guarantee information as complete as the material recommended by the University itself.

PANORAMIC

MEANS OF TRANSPORT :

• METRO

- BUS
- TRAM
- URBAN TRAINS

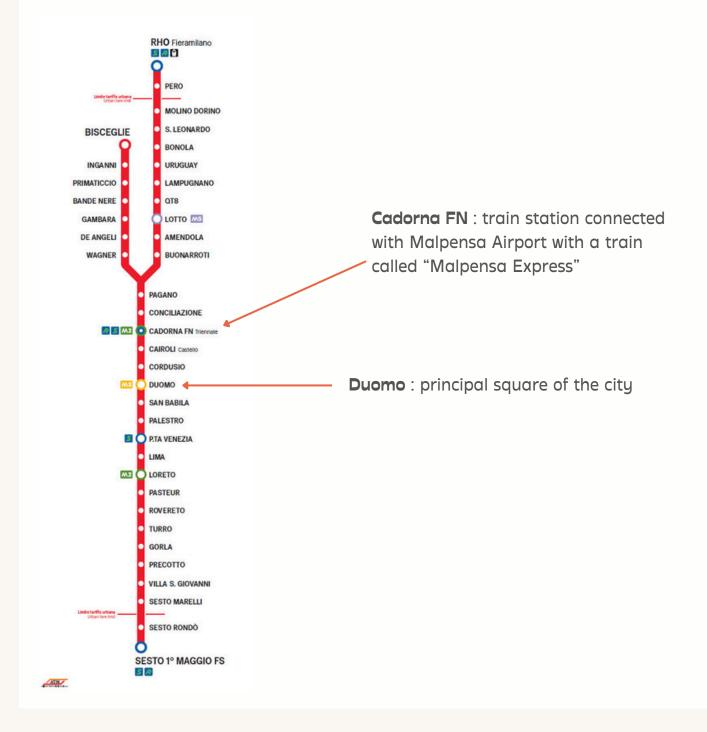


METRO CITY AND AREAS

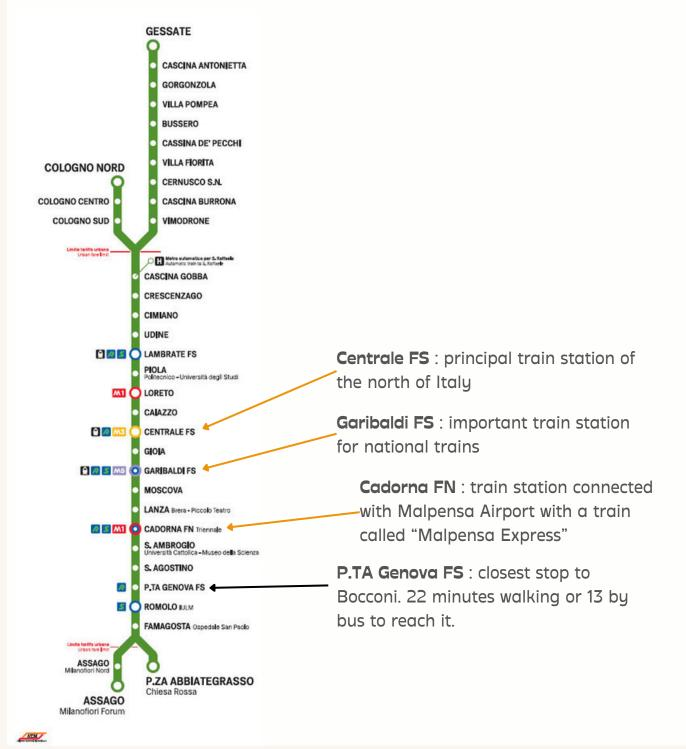
There are 5 lines of metro in Milan :



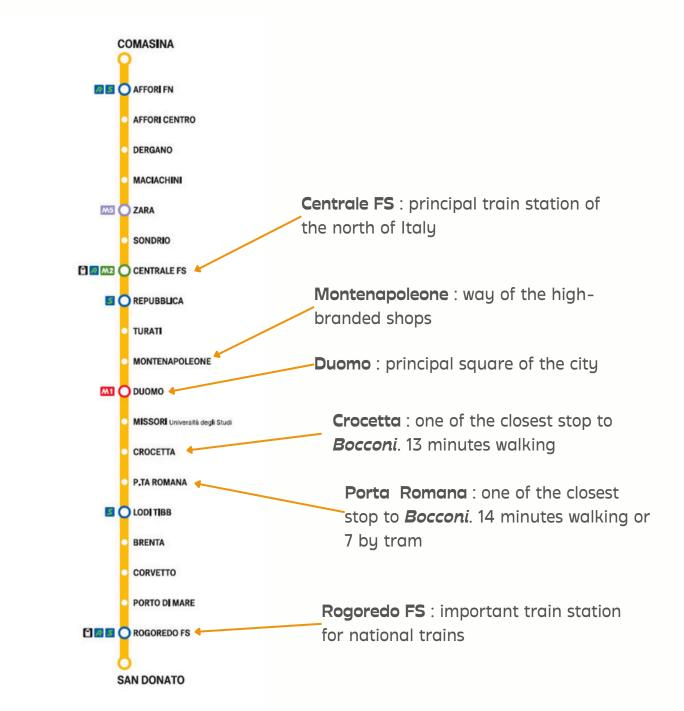








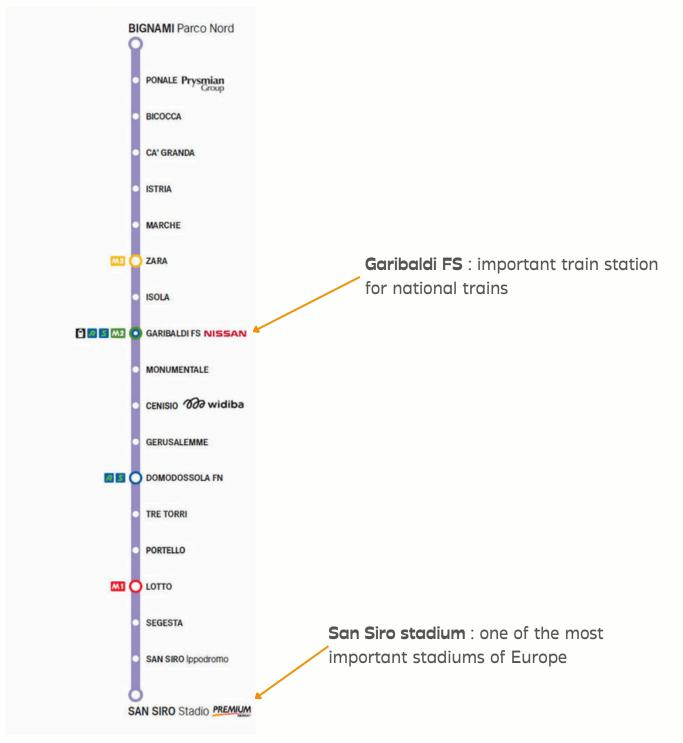
















Here there are **only** the **tram that connect** *Bocconi* with the rest of Milan :

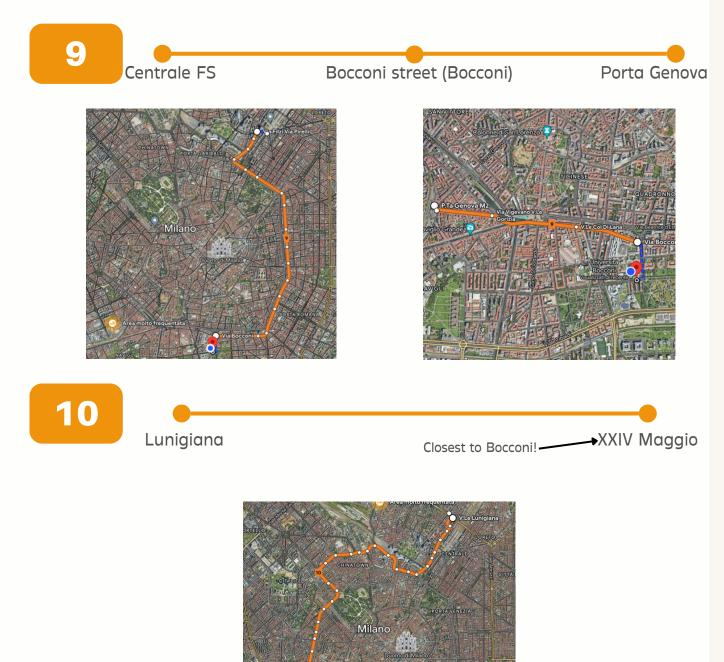






PRINCIPAL TRAMS

Here there are **only** the **tram that connect** *Bocconi* with the rest of Milan :



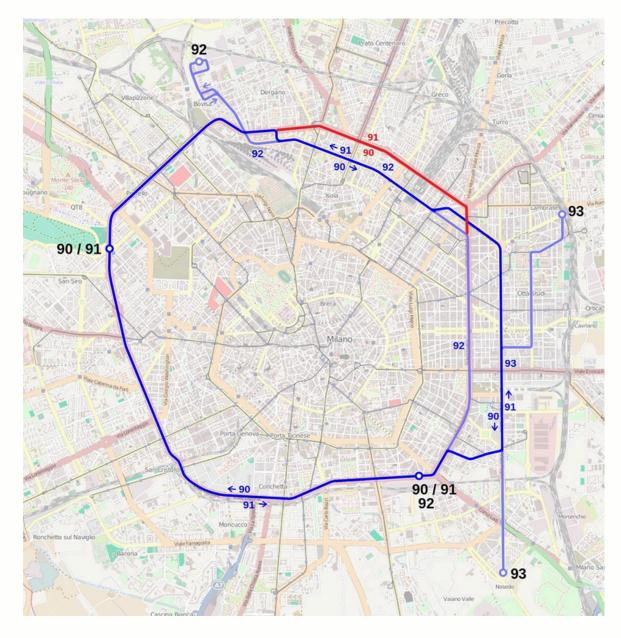


BUS

PRINCIPAL BUSSES

In these pages there are **only** the **busses that connect** *Bocconi* with the rest of Milan. 90 and 91 are the most historical bus lines of Milan. They pass around the city at all hours every 15 minutes (30 during night).

- 90 goes clockwise
- 91 goes counterclockwise





BUS

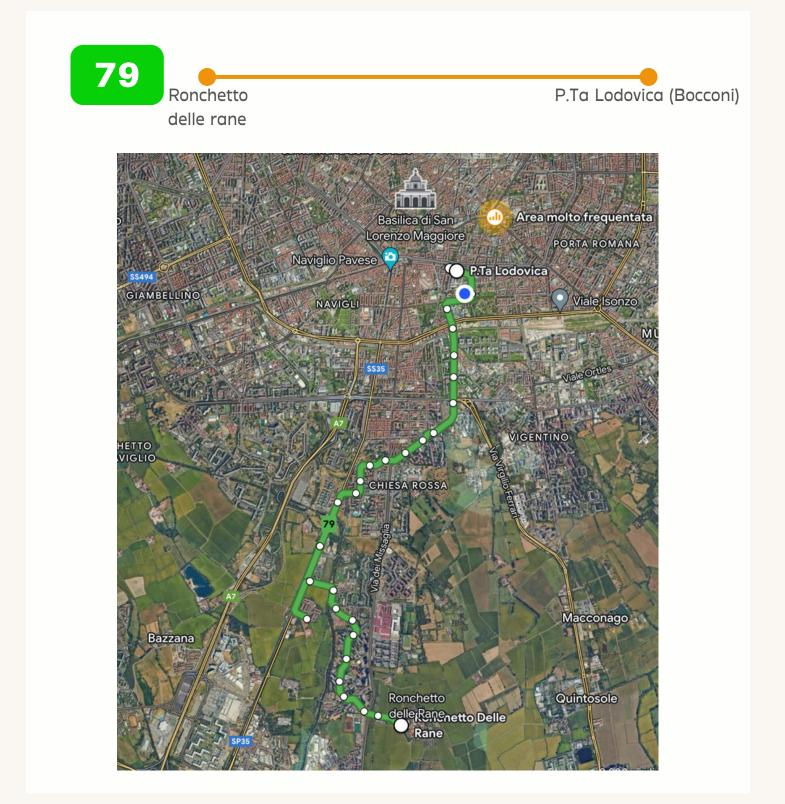
PRINCIPAL BUSSES







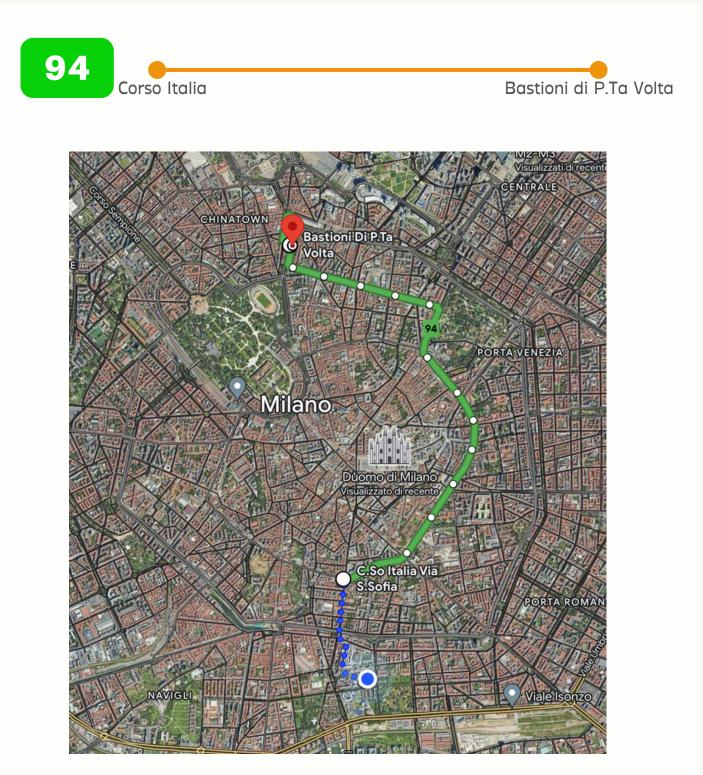
PRINCIPAL BUSSES







PRINCIPAL BUSSES





USEFUL TIPS CENTRAL STATION

It is very useful to know that the central station of Milan has many connection with the airports of the region.

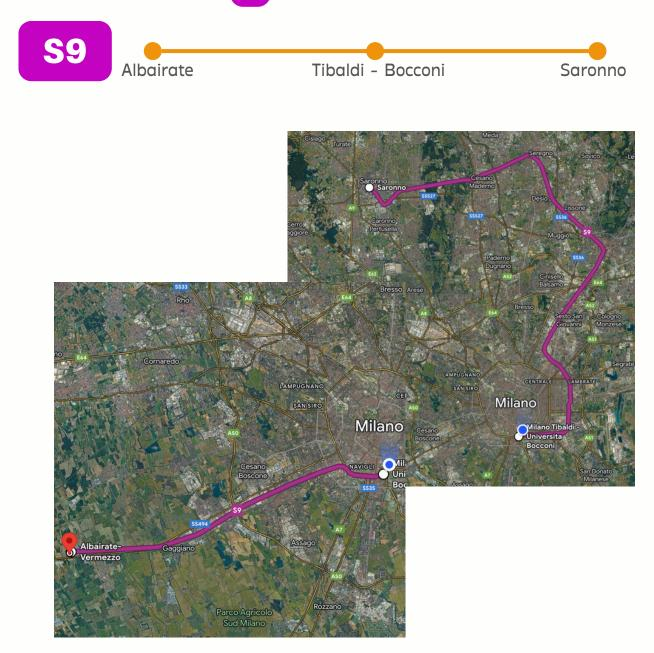
Here you can find them :





URBAN TRAINS

There a lot of trains that connect the urban and the suburban areas of Milan. The most useful for **Bocconi** is **S9**





HOW TO GET A SUBSCRIPTION

1. GET YOUR CARD

- 1. Register at the following link
- 2. Select "request a new card"

ATN			The l		WLEEKE
LINEE E ORARI	BIGLIET (I E ABBONAMENTI	MAPPE E SERVIZI	IL GRUPPO	SERVE AIUTO?	AREA RISERVATA
	Area iservata / Home Area riservata				
Home Area Riservata					
Gestisci tessere, abbonamenti e ricevute	 Home Area riservata Benvenuto DARIO, seleziona un'operazione dai bottoni qui sotto o dal menu principale. Ecco qualche dritta. Vuoi abbonarti ai mezzi? Seleziona Richiedi una nuova tessera Hai già una tessera ATM? Seleziona Gestisci tessere, abbonamenti e ricevute per salvarla e gestire online tutte le operazioni, compreso ricaricare l'abbonamento La tessera scade entro il 31 marzo 2025? Te la rinnoviamo gratis. 				
Aggiungi una tessera					
Rinnova l'abbonamento					
Richiedi una nuova tessera					
Ristampa una tessera in scadenza					
Stato della consegna	Rinnova	l'abbonamento	(Gestisci tessere, abbonam	nenti e ricevute
Pagamenti contactless	Diskington	na nuova tessera		Pagamenti contactless	
Chiedi un rimborso	Richiedi ul				
Paga una multa					
Profilo					

3. Insert your date of birth

4. Going on you will see a list of the subscriptions you can get. Select the one that fits the best your needs (remember that, since you insert before your age, you already see the subscriptions for you age)

5 . Insert you data

6. Choose if to receive it at your address or if to collect it in one of the self services machines that you can find in the metro stations.

7. Pay and collect your card





Dario Negretti ⊠ dario.negretti@studbocconi.it © @darionegrettiii

DISCLAIMER

This guide is not an official Bocconi document. Every information you can find here is to help those in need.

In order to have precise information we strongly suggest using the official sources like the site or Be in Touch and to contact the representatives elected in the collegial bodies for B.Lab.

